



[PRIME] **GEN 3** LED HIGHBAY

USER MANUAL





Teknik Lighting Solutions Pty Ltd | ABN: 44 608 397 913 | www.tekniklighting.com.au 5/26-34 Dunning Ave, Rosebery NSW 2018 | 1300 313 780 |

info@tekniklighting.com.au

INTRODUCTION

Thank you for selecting the [PRIME] GEN 3 LED HIGHBAY. Please ensure that the luminaire is installed in accordance with the below instructions. **Teknik Lighting Solutions Pty Ltd** assumes no responsibility for inappropriate use or installation of the product, including any associated damage caused.

Features:

- > True 10-year warranty
- > Efficacy up to 180lm/W
- > Low glare UGR<25

- > Durable design
- > Unique design to reduce dust build up

PRECAUTION

- 1. Read the entire manual carefully prior to installation and operation.
- The warranty period is listed on the product as well as on the packaging. Teknik will repair or replace the product if it becomes defective under normal use due to a manufacturing defect within the prescribed period.
- Declared lumen output is based upon measurements obtained during operation on the appointed LED electronic driver under standardised laboratory conditions.
- 4. Installation must be performed by a licenced and qualified electrician, in accordance with these instructions and relevant Australian Standards.
- 5. Instant restart is allowed.

DISCLAIMERS

- 1. This product must be installed and used as per these instructions.
- This product contains no serviceable parts and no attempt should be made to repair this product. If the product is faulty it should be discarded.
- 3. This product is not suitable for installation in hazardous and/or corrosive areas.

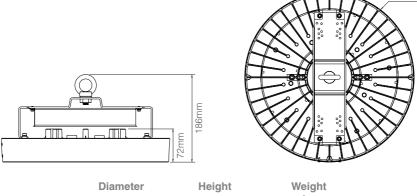
- Do not change or tamper with any internal electric circuits, add any wires, connectors or cables for any reason.
- Please do not insert any physical objects of any nature into the fitting as this may cause electric shock, malfunction or damage to the products.
- 8. Before replacement of the fitting turn the power off and allow to cool down.
- In case of weight discrepancy when replacing old lamps, please ensure that the mounted structure is rated to withstand the weight of the new lamp and installation materials.
- 10. For further information, please contact Teknik (www.tekniklighting.com.au) or your local distributor.
- Electrical installations periodically receive transient over voltages. This product has been designed to minimise the effect of such voltages on connected equipment. It may not give full protection for extreme over-voltage transients such as those resulting from a close lightning strike.
- This product utilises intellectual property in the form of registered designs, trademarks, and/or patents. Such intellectual property remains the property of Teknik Lighting Solutions Pty Ltd in all cases.

5/26-34 Dunning Ave, Rosebery NSW 2018 | 1300 313 780 | info@tekniklighting.com.au www.tekniklighting.com.au

SPECIFICATIONS

Model	HP-85D90-G3 HP-85D90-SG3	HP-85D120-G3 HP-85D120-SG3	HP-115D90-G3 HP-115D90-SG3	HP-115D120-G3 HP-115D120-SG3	HP-180D90-G3 HP-180D90-SG3	HP-180D120-G3 HP-180D120-SG3		
Input Voltage	100-240VAC ~ 50/60Hz							
Power	85W		115W		180W			
Lumen Output	15,000lm		21,000lm		32,400lm			
Colour Temp	5000K							
CRI	≥Ra70							
Beam Angle	90°	120° 90°	120°	90°	120° 90°	120°		
Connection	Flex & Plug							
Lifetime	≥131,000 hours							
IP Rating	IP65							
Usage	Indoor Usage Only							

DIMENSIONAL DRAWING



Diameter	Height	Weight
mm	mm	kg
365	186	3.3

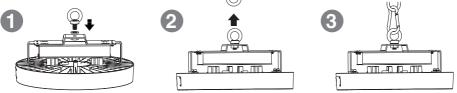
5/26-34 Dunning Ave, Rosebery NSW 2018 | 1300 313 780 | info@tekniklighting.com.au www.tekniklighting.com.au

Ø365mm

INSTALLATION

Suspension Mount

Installation height of 4m and above is recommended.



Wiring

Dimmer Connection

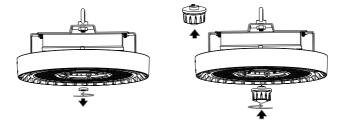
DIM+/DA1	■ purple	■ purple	purple	purple
DIM-/DA2	gray	or pink	or 🗖 gray	or pink
Aux 12Vdc +	pink	black/white	black/white	red



• GND vellow/green green

L brown

N 🗖 blue



SENSOR SETTINGS

black

white

Detection setting	100% / 75% / 50% / 10%			
Detection Setting	100/07/10/07/00/07			
Hold Time	5s / 30s / 1m / 3m / 5m / 10m / 20m / 30m			
Stand-by Dim	10% / 20% / 30% / 50%			
Stand by Time	0s / 10s / 30s / 1m / 5m / 10m / 30m / 60m / ∞			
Daylight	2lx / 10lx / 30lx / 50lx / 80lx / 120lx / 200lx / 250lx / 300lx / 350lx / 400lx / disable			
Mounting	15m			
Detection range	15m (H) x 12m (W)			
*Bold figures are default settings - settings can be changed via the optional Remote Control (HS-REM-LCD)				



5/26-34 Dunning Ave, Rosebery NSW 2018 | 1300 313 780 | info@tekniklighting.com.au www.tekniklighting.com.au